# ADVISOR 2019 SYMPOSIUM

Fashion Island Hotel Newport Beach, California **March 11-13** 

2019

# The Business Case for Purposeful Business

Alex Edmans, PhD

Advisor, Research Affiliates; Professor, London Business School

alexedmans.com | @aedmans



# I. The Idea





Source: "William C. Campbell, Wikipedia, December 11, 2018.

https://commons.wikimedia.org/wiki/File:William C. Campbell 4983-1-2015.jpg"

This slide may contain copyrighted material. Such material is being made available for research and educational purposes only and we believe constitutes a fair use.



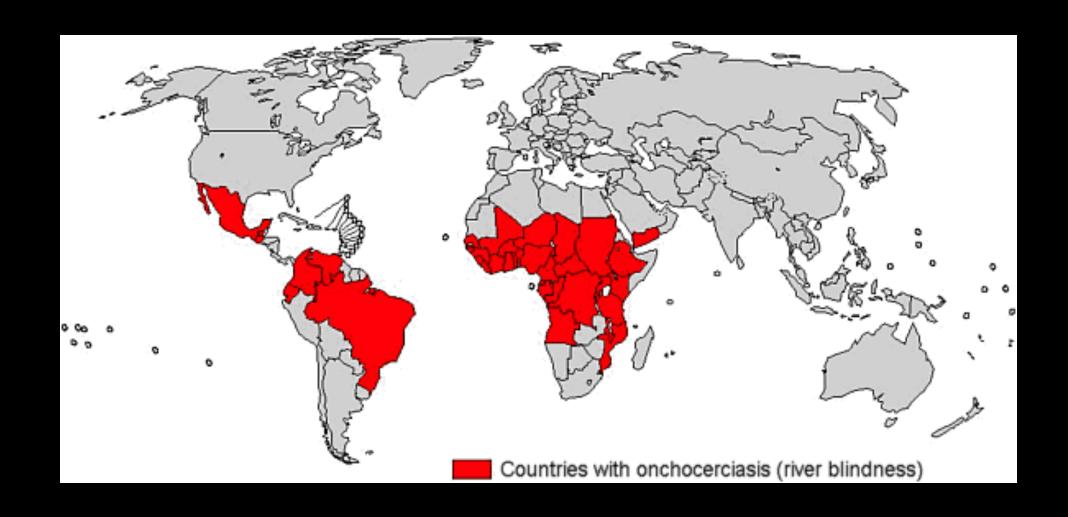
Source: Alex Edmans, "Purposeful Business", Gresham College, October 10, 2018, <a href="https://youtu.be/6riKL8uPPqM">https://youtu.be/6riKL8uPPqM</a>
This slide may contain copyrighted material. Such material is being made available for research and educational purposes only and we believe constitutes a fair use.



Source: Alex Edmans, "Purposeful Business", Gresham College, October 10, 2018, <a href="https://youtu.be/6riKL8uPPqM">https://youtu.be/6riKL8uPPqM</a>
This slide may contain copyrighted material. Such material is being made available for research and educational purposes only and we believe constitutes a fair use.



Source: Alex Edmans, "Purposeful Business", Gresham College, October 10, 2018, <a href="https://youtu.be/6riKL8uPPqM">https://youtu.be/6riKL8uPPqM</a>
This slide may contain copyrighted material. Such material is being made available for research and educational purposes only and we believe constitutes a fair use.





Source: Alex Edmans, "Purposeful Business", Gresham College, October 10, 2018,

<a href="https://youtu.be/6riKL8uPPqM">https://youtu.be/6riKL8uPPqM</a>

This slide may contain copyrighted material.

Such material is being made available for

research and educational purposes only and we believe constitutes a fair use.



Source: Alex Edmans
This slide may contain copyrighted
material. Such material is being
made available for research and
educational purposes only and we
believe constitutes a fair use.

# **Mectizan Donation Program**

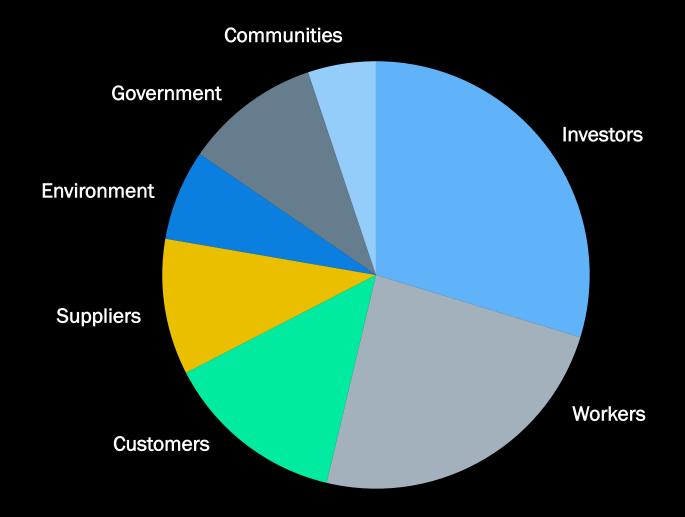
- "As much as needed, for as long as needed"
- Partnered with WHO, World Bank, UNICEF
- Longest-running disease-specific drug donation programme
- 2.7 billion treatments, 300 million people per year
- WHO has certified Columbia, Ecuador, Mexico, and Guatemala as having eliminated river blindness



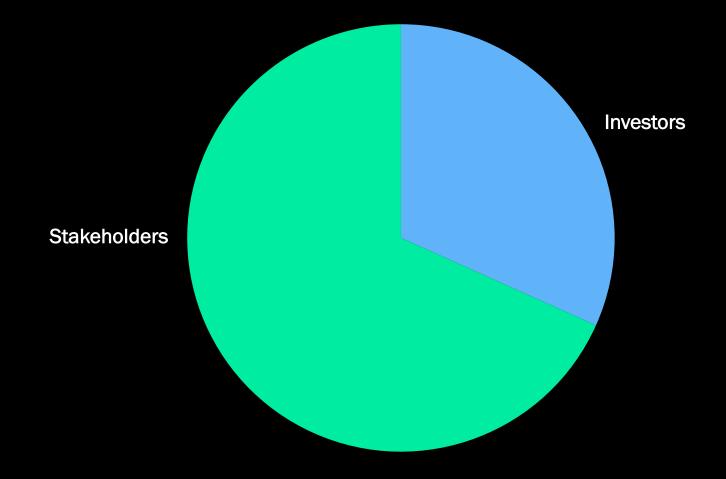
# Merck

- January 1988
  - BusinessWeek: "the best in public service"
  - *Fortune*: "America's most admired company"
- Ten years after launch, Vagelos hadn't received any shareholder complaints about MDP
- Many employees wrote to Merck saying they joined it due to MDP



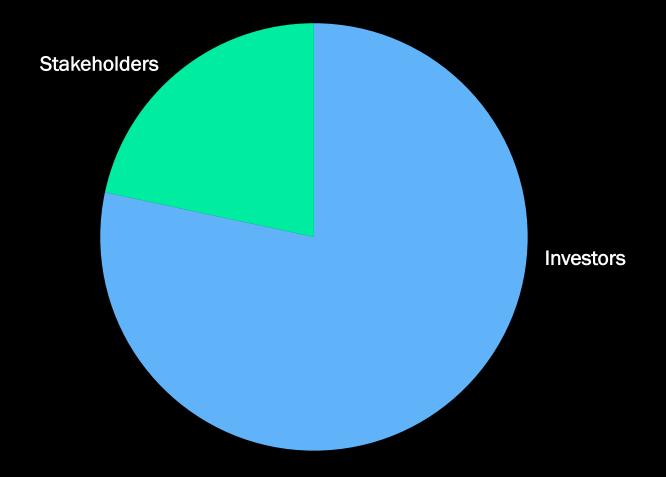








Source: Alex Edmans, "Reforming Corporate Governance", Gresham College, January 31, 2019, <a href="https://youtu.be/5uP9WaK4npU">https://youtu.be/5uP9WaK4npU</a>
This slide may contain copyrighted material. Such material is being made available for research and educational purposes only and we believe constitutes a fair use. The ideas presented herein are solely of the presenter. The data used herein is for illustrative purposes only and sourced by the presenter, Alex Edmans.





Source: Alex Edmans, "Reforming Corporate Governance", Gresham College, January 31, 2019, <a href="https://youtu.be/5uP9WaK4npU">https://youtu.be/5uP9WaK4npU</a>
This slide may contain copyrighted material. Such material is being made available for research and educational purposes only and we believe constitutes a fair use. The ideas presented herein are solely of the presenter. The data used herein is for illustrative purposes only and sourced by the presenter, Alex Edmans.

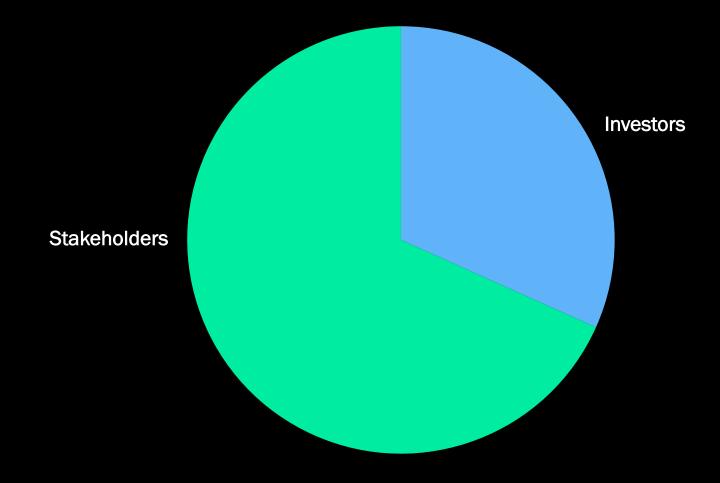


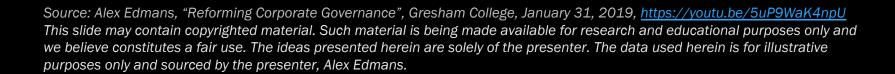


Source: Alex Edmans

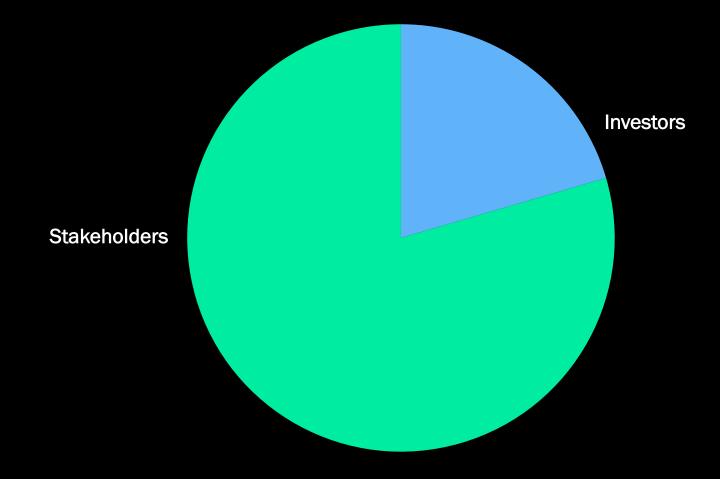
For illustrative purposes only.

This slide may contain copyrighted material. Such material is being made available for research and educational purposes only and we believe constitutes a fair use. The ideas presented herein are solely of the presenter. The data used herein is for illustrative purposes only and sourced by the presenter, Alex Edmans.











### **AFL-CIO**

# More for Them, Less for Us

\$13.9M

year.

The average compensation for an S&P 500 CEO last

361

500 CEO made last year compared to the average U.S. rank-and-file worker.

Times more the average S&P

4,987

Times more the CEO of

Mattel made last year

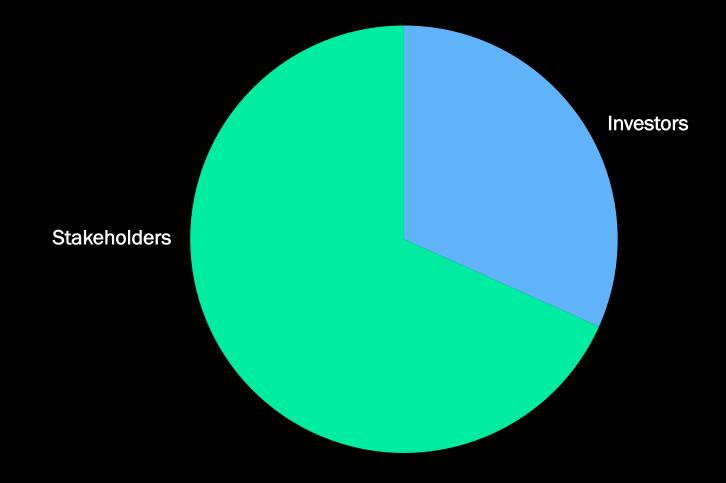
compared to the pay of its

median employee.

791

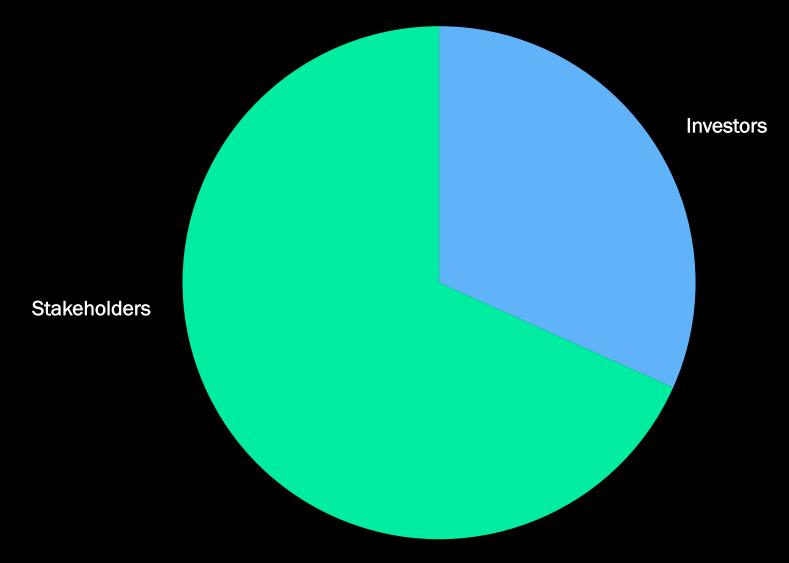
Times more the average

S&P 500 CEO in the retail
industry made last year
compared to the average
median pay of their
employees.





Source: Alex Edmans, "Reforming Corporate Governance", Gresham College, January 31, 2019, <a href="https://youtu.be/5uP9WaK4npU">https://youtu.be/5uP9WaK4npU</a>
This slide may contain copyrighted material. Such material is being made available for research and educational purposes only and we believe constitutes a fair use. The ideas presented herein are solely of the presenter. The data used herein is for illustrative purposes only and sourced by the presenter, Alex Edmans.





Source: Alex Edmans, "Reforming Corporate Governance", Gresham College, January 31, 2019, <a href="https://youtu.be/5uP9WaK4npU">https://youtu.be/5uP9WaK4npU</a>
This slide may contain copyrighted material. Such material is being made available for research and educational purposes only and we believe constitutes a fair use. The ideas presented herein are solely of the presenter. The data used herein is for illustrative purposes only and sourced by the presenter, Alex Edmans.

# What Is A Responsible Business?

- One that grows the pie, rather than just profits
  - Creates profits through creating value for society
- High profits are not an automatic sign of irresponsibility
- The most irresponsible actions are errors of omission, not *errors of commission* 
  - Kodak
- The most responsible actions that a company can take are not to split the pie differently (cut CEO pay, sacrifice profits to reduce carbon emissions)
  - Pie-splitting mentality shared by some critics of business / advocates for business reform

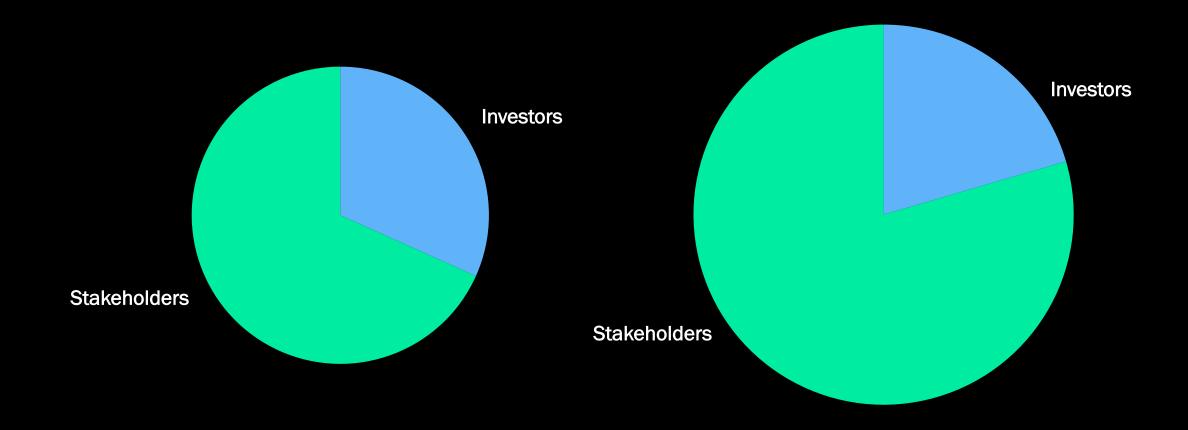


# Instrumental vs. Intrinsic

- Milton Friedman: "the social responsibility of business is to increase profits"
  - Stakeholders are important, but only as an *instrumental* way to increase profits
- Should Apple build a gym?
- A responsible business is *intrinsically* motivated by the desire to create value for society, and sees profits as a by-product
- Shift in thinking will lead to far more investments being made, especially intangible ones

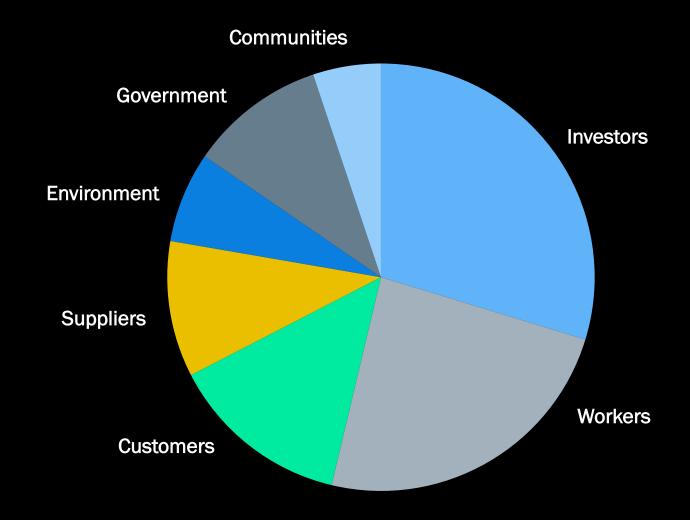


# **Profits vs. Externalities**





# **Profits vs. Externalities**





# **The Caveats**

- Growing the pie does not mean
  - Ignoring profits
  - Growing the firm
- Principle of multiplication
  - Social benefits > private costs
- Principle of comparative advantage
  - Social benefits > social costs, so activity creates value for society
- Principle of materiality
  - Creates profits through creating value for society



# II. The Evidence



# Pensioner who has smoked 292,000 cigarettes celebrates his 100th birthday

By DAILY MAIL REPORTER **UPDATED:** 05:05, 25 September 2010









# The Misuse of Evidence

TUC submission to the UK Parliament: "A second study ... found that firm productivity is negatively correlated with pay disparity between top executive and lower level employees"





### Journal of Banking & Finance

Volume 37, Issue 8, August 2013, Pages 3258-3272



## The determinants and effects of CEO-employee pay ratios \*

Olubunmi Faleye<sup>a, 1,</sup> ≝, Ebru Reis<sup>b,</sup> ♣, ≝, Anand Venkateswaran<sup>a, 2,</sup> ≝

Show more

http://dx.doi.org/10.1016/j.jbankfin.2013.03.003

Get rights and conte

### Highlights

- We study the determinants and effects of the relative compensation of top executives and lower-level employees.
- We find that CEO-employee pay ratios depend on the balance of power between the CEO and ordinary employees.
- We find that employees do not perceive higher pay ratios as an inequitable outcome.
- We do not find a negative relation between relative pay and employee productivity.
- We find that firm value and operating performance both increase with relative pay.

Source: Alex Edmans, "Executive Pay: What's Right, What's Wrong and What Could Be Fixed?", Gresham College, January 9, 2019, <a href="https://youtu.be/zirrl3kXxR0">https://youtu.be/zirrl3kXxR0</a>
This slide may contain copyrighted material. Such material is being made available for research and educational purposes only and we believe constitutes a fair use. The ideas presented herein are solely of the presenter. The data used herein is for illustrative purposes only and sourced by the presenter, Alex Edmans.

# The Misuse of Evidence



# UK chief executives earn much more than European peers

Study also fails to find link between higher pay and better performance

• But the study did not actually exist



# **Confirmation Bias**

"Joe Bower and Lynn Paine "had me at hello" ... with their new HBR article, "The Error at the Heart of Corporate Leadership." ... Investors would have an additional \$1 trillion, workers would have an additional 5 million jobs, and the country would have more than an additional \$1 trillion in GDP."

— Roger L. Martin, HBR





Source: Alex Edmans, "The social responsibility of business", TEDx Talks, July 9, 2015, <a href="https://youtu.be/Z5KZhm19E00">https://youtu.be/Z5KZhm19E00</a>
This slide may contain copyrighted material. Such material is being made available for research and educational purposes only and we believe constitutes a fair use. The ideas presented herein are solely of the presenter. The data used herein is for illustrative purposes only and sourced by the presenter, Alex Edmans.

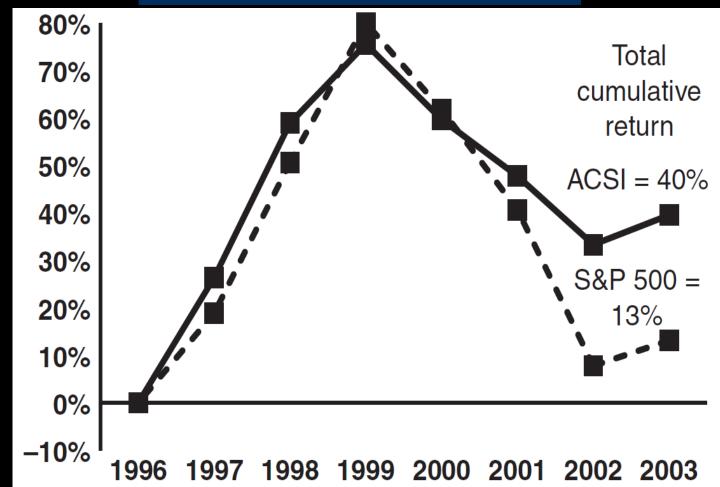
# The Results

	Excess returns over		
	Market	Industry	Characteristics
Panel A			
α	0.31	0.19	0.24
	(3.52)***	(2.90)***	(2.95)***
Panel B (winsorized at 5%)			
α	0.33	0.22	0.27
	(3.56)***	(2.77)***	(3.09)***
# obs	333	333	333

TEDx talk, "The Social Responsibility of Business" <a href="http://bit.ly/csrtedx">http://bit.ly/csrtedx</a>







College, October 10, 2018, <a href="https://youtu.be/6riKL8uPPqM">https://youtu.be/6riKL8uPPqM</a>
This slide may contain copyrighted material. Such material is being made available for research and educational purposes only and we believe constitutes a fair use. The ideas presented herein are solely of the presenter. The data used herein is for illustrative purposes

only and sourced by the


presenter, Alex Edmans.

"Purposeful Business", Gresham

Source: Alex Edmans,

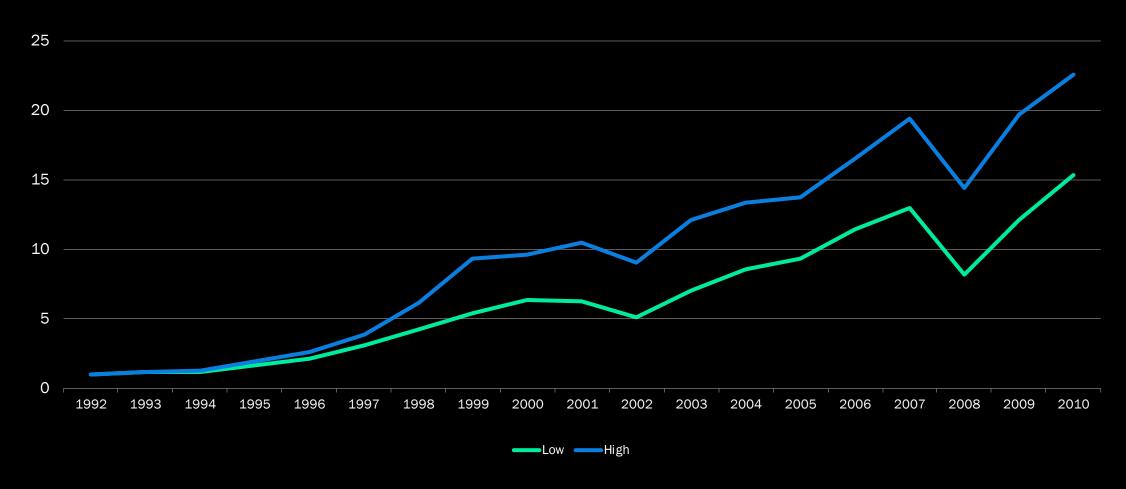


Portfolio	α	
High-ranked companies		
(full period)	3.98%*	
	(1.93)	
Low-ranked companies		
(full period)	-1.08	
	(-0.55)	
Difference portfolio		
Full period	5.06*	
	(1.86)	



Derwall, Guenster, Bauer, and Koedijk (2005)





Returns to High and Low Sustainability: Eccles, Ioannou, and Serafeim (2014)



## **CSR Proposals**

- Flammer (2015)
- "[T]he shareholders request that the company commit itself to the implementation of a code of conduct based on the aforementioned ILO human rights standards and United Nations' Norms on the Responsibilities of Transnational Corporations with Regard to Human Rights, by its international suppliers and in its own international production facilities, and commit to a program of outside, independent monitoring of compliance with these standards."
- "The Shareholders request that management implement equal employment opportunity policies based on the aforementioned principles prohibiting discrimination based on sexual orientation and gender identity."
- Implementing a CSR proposal increases shareholder value by 1.77%
  - Operating performance, labor productivity, sales growth improve



# III. The Implementation



## 1. Excellence

- Simply being excellent at what you do has major impact on customers, employees, suppliers, the environment, and society
- Implications:
  - Excellence is the best form of service, not reducing carbon footprint or making sacrifices
  - (Almost) all companies play a role in serving society
  - All employees play a role in companies
  - (Almost) all tasks play a role for an employee
- Some of the most pie-growing activities will involve errors of commission, e.g. launch of ATM



## 2. Purpose

- "Growing the pie", "creating value for society" are general
- A company's *purpose* is its reason for being how it aims to create value for society
  - Why it exists (principle of comparative advantage)
  - Who it exists for (principle of materiality)



## 2. The "Who" of Purpose

- "Who" is important to guide trade-offs. Customers are important, but who else?
  - Olam: "endeavours to generate economic prosperity, contribute positively to social wellbeing and manage our stewardship of the environment by providing sustainable agricultural products and food ingredients"
  - Southwest: "to provide our Employees a stable work environment with equal opportunity for learning and personal growth"
- Purpose is only meaningful if the converse would also be reasonable
  - A purpose "to serve customers, workers, suppliers, the environment, and communities while generating a returns to investors" is meaningless. Cannot guide trade-offs



ISSUES	Health Care	Financials	Technology and Communications	Non-Renewable Resources	Transportation
	Click to expand	Click to expand	Click to expand	Click to expand	Click to expand
Environment					
GHG emissions Air quality Energy management Fuel management					
Water and wastewater management Waste and hazardous materials management Biodiversity impacts					
Social Capital					
Human rights and community relations Access and affordability Customer welfare Data security and customer privacy Fair disclosure and labeling Fair marketing and advertising					
Human Capital					
Labor relations Fair labor practices Employee health, safety and wellbeing Diversity and inclusion Compensation and benefits					
Recruitment, development and retention					

Source: Alex Edmans, "Purposeful Business", Gresham College, October 10, 2018,

https://youtu.be/6riK L8uPPqM

This slide may contain copyrighted material. Such material is being made available for research and educational purposes only and we believe constitutes a fair use. The ideas presented herein are solely of the presenter. The data used herein is for illustrative purposes only and sourced by the presenter, Alex Edmans.



## 2. The Importance of Materiality

- Khan, Serafeim, and Yoon (2016):
  - High KLD scores slightly outperform, but not significant
  - Firms that score high on material issues and low on immaterial issues outperform by 4.83%/year
  - Reverse: -0.38%/year
  - Firms that score high on all issues outperform by 1.5%/year, insignificant



## 2. Living Purpose

- Purpose is far more than just a mission statement. It must be
  - Communicated externally
  - Embedded internally



## 3. Incentives for the Long Term

- Common focus is on the level of pay
  - But £5m pay is 0.06% of a £8b firm
- Much more important is the horizon of pay
  - Affects decisions, which have percentage point, not basis point, effects on firm value
  - See "Stop Making CEO Pay a Political Issue" (Harvard Business Review), http://bit.ly/politicspay; "Link Pay to Wider Societal Benefits" (Financial Times), http://bit.ly/ftceopay



## 3. Incentives for the Long Term (cont'd)

- Edmans, Fang, and Lewellen (2017): vesting equity linked to
  - Cuts in investment (R&D, capital expenditure)
  - Analyst forecast revisions
  - Positive earnings guidance
  - Just meeting earnings targets
- Flammer and Bansal (2017): long-term compensation improves
  - Return on assets, net profit margin, sales growth
  - Innovation (number, quality, novelty of patents)
  - CSR (environment, customers, society, esp. employees)



## 4. Embedding Purpose

- Strategy (Patagonia Common Threads Initiative)
- Culture (L'Oreal 67 ethics correspondents)
- Performance evaluation
- Board priorities and "say-on-purpose"



## 5. Reporting on Purpose

#### EMPLOYEE DIVERSITY\*\*



We will report on gender diversity in the UK, Republic of Ireland and our wholly-owned businesses worldwide by 2015, we will aim for 30% female Board members and 35% women in senior roles.

#### YOUTH EMPLOYMENT AT M&S\*\*



By 2016 we aim to have offered support to 5,000 young unemployed people in the UK with 650,000 hours of training and work experience in order for 50% to find work within three months of their placement as part of our Make Your Mark and Marks & Start programmes.

#### YOUTH EMPLOYMENT OUTSIDE M&S\*\*



By 2016, we aim to work with 100 of our suppliers and share best practice in order to open up more vocational training and work placement opportunities for young unemployed people. We aim to collaborate with other companies to encourage them to do the same

#### MARKS & START\*\*



Since the launch of Marks & Start in 2004, we aim to have helped 15,000 people from disadvantaged groups including young unemployed people, single parents, people with disabilities and those at risk of being homeless by offering work placements in our UK stores, offices and suppliers factories by 2016. We're aiming for 50% to find employment within three months of completing their placement.

#### UK AND ROI RETAIL SKILLS



Our learning and development programme responds annually to the operational needs of the business. As a minimum, we will continue to provide at least an average of 1.5 days of training per year on retail skills for our Customer Assistants up to 2020.

#### WORKING FLEXIBLY



We will report on our employees' uptake of working flexibly in the UK by 2015, then take action and set a target to make a significant increase in the levels of working flexibly (e.g. non-maximum hours working, job shares, flexitime, remote working) in our UK and Republic of Ireland operations by 2020.

#### SUCCESSION PLANNING



By 2015, we aim to make internal appointments to 70% of our top 150 most senior vacancies.

#### RESPONSIBLE LEADERSHIP



Our top 100 business leaders will receive training on Responsible Leadership by 2015.

#### UK AND ROI RETAIL SKILLS FOR NEW CUSTOMER ASSISTANTS



In addition to an ongoing learning and development programme for our existing Customer Assistants, we will also continue to provide an induction programme lasting up to six months for newly recruited permanent Customer Assistants up to 2020.

#### WELLNESS



(AMS) We will establish measurements and report on wellness for M&S employees by 2015 to supplement the more traditional measures of employee engagement, considering external best practice.

#### **EXTEND EMPLOYEE HEALTH SERVICES**



By 2015, in the UK and Republic of Ireland we will provide additional health services and policies to employees including: encouraging healthy eating, promoting exercise and mental health awareness. We will provide support and advice tailored to the needs of an ageing workforce.

#### NUTRITIONAL LABELLING - EMPLOYEE CAFES



Continue to improve nutritional labelling by making it easier for employees to manage their diet and extend it to include UK employee cafés (up to 2015).



## IV. Conclusion



### Conclusion

- Responsible businesses' primary goal is to create value for society to grow the pie
- The evidence suggests that higher profits typically manifest as a by-product
- Society should evaluate companies based on pie-growing and errors of omission, not pie-splitting and errors of commission
  - Same principles apply to reform
- Responsible businesses pursue excellence and are driven by purpose
  - Purpose must move beyond a mission statement and be communicated externally and embedded internally



#### DISCLOSURE

Any views or opinions expressed in this presentation are solely those of the author and do not necessarily represent those of Research Affiliates, LLC or its affiliates. This presentation may contain copyrighted material the use of which has not been specifically authorized by the copyright owner. We believe that the use of such material for informational purposes constitutes a 'fair use' of any copyrighted material as provided for in the US Copyright Law at Title 17 U.S.C. Section 107.

By accepting this document, you agree to keep its contents confidential. You also agree not to disclose the contents of this document to third parties (including potential co-investors) without the prior written permission of Research Affiliates, LLC (including its related entities).

The material contained in this document is for information purposes only. This material is not intended as an offer or solicitation for the purchase or sale of any security or financial instrument, nor is it advice or a recommendation to enter into any transaction. Any offer to sell or a solicitation of an offer to buy or sell shall be made solely by the legally permitted entity registered or licensed with the applicable regulator(s) and only to qualified investors through a regulatory registration statement or subject to an applicable exemption and disclosure document such as a private placement memorandum for pooled investment vehicles, or investment management agreement for separately managed accounts. The information contained herein may be opinions, which are subject to change, at any time, and should not be construed as financial or investment advice on any subject matter.

Certain performance information presented represents simulated performance. Hypothetical investor accounts depicted are not representative of actual client accounts. Certain performance information presented represents performance based on combined simulated index data (preindex launch) and live index data (post-index launch). Indexes are unmanaged and cannot be invested in directly. Past simulated performance is no guarantee of future performance and does not represent actual performance of an investment product based on the index. No allowance has been made for trading costs, management fees, or other costs associated with asset management, as the information provided relates only to the index itself. Actual investment results may differ. As such, the simulated data may have under-or over-compensated for the impact, if any of certain market factors. Simulated returns may not reflect the impact that material economic and market factors might have had on the advisor's decision making if the advisor were actually managing clients' money. Simulated data is subject to the fact that it is designed with the benefit of hindsight. Simulated returns carry the risk that the performance depicted is not due to successful predictive modeling. Simulated returns cannot predict how an investment strategy will perform in the future. Simulated returns should not be considered indicative of the skill of the advisor. Investors may experience loss. Any information and data pertaining to an index contained in this document relate only to the index, itself and not to any asset management product based on the index. With the exception of the data on Research Affiliates Fundamental Index, all other information and data are generally based on information and data from third party sources.

Research Affiliates, LLC, its affiliates, agents, and each of their respective officers, directors, employees, agents, representatives and licensors (collectively "RA") does not make any warranties, express or implied, to anyone regarding the information provided herein, including, without limitation, any warranties with respect to the timeliness, sequence, accuracy, completeness, currentness, merchantability, quality or fitness for a particular purpose or any warranties as to the results to be obtained by any third-party in connection with the use of the information. Nothing contained in this material is intended to constitute legal, tax, securities or investment advice, nor an opinion regarding the appropriateness of any investment, nor a solicitation of any type. The general information contained in this material should not be acted upon without obtaining specific legal, tax and investment advice from a licensed professional. Investors should be aware of the risks associated with data sources and quantitative processes used to create the content contained herein or the investment management process. Errors may exist in data acquired from third party vendors, the construction or coding of indices or model portfolios, and the construction of the spreadsheets, results or information provided. RA takes reasonable steps to eliminate or mitigate errors, and to identify data and process errors so as to minimize the potential impact of such errors, however RA cannot guarantee that such errors will not occur. Use of this material is conditioned upon, and evidence of, the user's full release of Research Affiliates from any liability or responsibility for any third party for any loss or damage, direct, indirect or consequential, arising from or related to (i) any inaccuracy or incompleteness in, errors or omissions in the provided information or (ii) any decision made or action taken by any third party in reliance upon this information. RA shall not be liable to anyone for loss of business revenues, lost profits or any indirect, consequential, special or similar damages whatsoever, whether in contract, tort or otherwise, even if advised of the possibility of such damages.

Indices referenced herein (individually, the "Index") are the property of Research Affiliates, LLC, which has contracted with S&P Opco, LLC (a subsidiary of S&P Dow Jones Indices LLC) to calculate and maintain the Index and any products based on the Index are not sponsored, endorsed, sold or promoted by S&P Dow Jones Indices or its affiliates or its affiliates or its third party licensors (collectively, "S&P Dow Jones Indices). "Calculated by S&P Dow Jones Indices" and the related stylized mark(s) are service marks of S&P Dow Jones Indices and have been licensed for use by Research Affiliates, LLC. S&P® is a registered trademark of Standard & Poor's Financial Services LLC ("SPFS"), and Dow Jones Bis a registered trademark of Dow Jones Trademark Holdings LLC ("Dow Jones"). S&P Dow Jones Indices does not make any representation or warranty, express or implied, to the owners of any products or any member of the public regarding the advisability of

investing in securities generally or in any products particularly or the ability of the Index to track general market performance. S&P Dow Jones Indices' only relationship to Research Affiliates with respect to the Index is the licensing of the underlying S&P indices, certain trademarks, service marks and trade names of S&P Dow Jones Indices, and the provision of the calculation services related to the Index. S&P Dow Jones Indices is not responsible for and has not participated in the determination of the prices and amount of the products or the timing of the issuance or sale of the products or in the determination or calculation of the equation by which the products may be converted into cash or other redemption mechanics. S&P Dow Jones Indices has no obligation or liability in connection with the administration, marketing or trading of the products. S&P Dow Jones Indices LLC is not an investment advisor. Inclusion of a security within the Index is not a recommendation by S&P Dow Jones Indices to buy, sell, or hold such security, nor is it investment advice. S&P Dow Jones Indices does not guarantee the adequacy. accuracy, timeliness and/or the completeness of the Index or any data related thereto or any communication with respect thereto, including oral, written, or electronic communications. S&P Dow Jones Indices shall not be subject to any damages or liability for any errors, omissions, or delays therein. S&P Dow Jones Indices makes no express or implied warranties, and expressly disclaims all warranties or merchantability or fitness for a particular purpose of use or as to results to be obtained by Research Affiliates LLC, owners of any of the products, or any other person or entity from the use of the Index or with respect to any data related thereto. Without limiting any of the foregoing, in no event whatsoever shall S&P Dow Jones Indices be liable for an indirect, special, incidental, punitive, or consequential damages, including but not limited to, loss of profits, trading losses, lost time, or goodwill, even if they have been advised of the possibility of such damages, whether in contract, tort, strict liability, or otherwise.

Frank Russell Company is the source and owner of the Russell index data contained or reflected in this material and copyrights related thereto. Frank Russell Company and Research Affiliates, LLC have entered into a strategic alliance with respect to the Russell RAFI Indexes. The Russell RAFI Indexes are calculated by Russell in conjunction with Research Affiliates LLC. All intellectual property rights in the Russell RAFI Indexes (the "Index") vest in Russell and RA. Neither Russell nor RA or their licensors accept any liability for any errors or omissions in the Index and / or Index ratings or underlying data. No further distribution of Russell Data is permitted without Russell's express written consent. Russell® is a trademark of Frank Russell Company. Research Affiliates, LLC is the owner of the trademarks, service marks, patents and copyrights related to the Fundamental Index and the Fundamental Index methodology. The presentation may contain confidential information and unauthorized use, disclosure, copying, dissemination, or redistribution is strictly prohibited. This is a presentation of Research Affiliates, LLC. Frank Russell Company is not responsible for the formatting or configuration of this material or for any inaccuracy in Research Affiliates' presentation thereof.

The FTSE Research Affiliates Fundamental Indexes are calculated by FTSE International Limited ("FTSE") in conjunction with Research Affiliates LLC ("RA"). All rights and interests in the FTSE Research Affiliates Fundamental Indexes vest in FTSE. All rights in and to the RA fundamental weighting methodology used in the calculation of the FTSE Research Affiliates Fundamental Indexes vest in RA. All rights in the FTSE indices and / or FTSE ratings (together the "FTSE Data") vest in FTSE and/or its licensors. Except to the extent disallowed by applicable law, neither FTSE nor RA nor their licensors shall be liable (including in negligence) for any loss arising out of use of the FTSE Research Affiliates Fundamental Indexes, the FTSE Data or underlying data by any person. "FTSEIM" is a trademark of the London Stock Exchange Plc and is used by FTSE under license. FTSE is not an investment adviser and makes no representation regarding the advisability of investing in any security. Inclusion of a security in an index is not a recommendation to buy, sell or hold such security. No further distribution of FTSE Data is permitted without FTSE's express written consent.

Copyright MSCI. All Rights Reserved. Without prior written permission of MSCI, this information and any other MSCI intellectual property may only be used for your internal use, may not be reproduced or redisseminated in any form and may not be used to create any financial instruments or products or any indices. This information is provided on an "as is" basis, and the user of this information assumes the entire risk of any use made of this information. Neither MSCI nor any third party involved in or related to the computing or compiling of the data makes any express or implied warranties, representations or guarantees concerning the MSCI index-related data, and in no event will MSCI or any third party have any liability for any direct, indirect, special, punitive, consequential or any other damages (including lost profits) relating to any use of this information. All MSCI returns information provided under license through MSCI. Any expected returns forecasted herein may be calculated by Research Affiliates LLC using data provided by MSCI Inc. No funds or securities relating to those expected returns forecasted herein are sponsored, endorsed or promoted by MSCI Inc., and MSCI bears no liability with respect to any such funds or securities.



#### DISCLOSURE

The RAFI™ Bonds US Investment Grade Index and RAFI™ Bonds US High Yield Index is calculated by ALM Research Solutions, LLC. in conjunction with Research Affiliates, LLC. All rights and interests in the RAFI™ Bonds US Investment Grade Index and the RAFI™ Bonds US High Yield Index vest in Research Affiliates, LLC. All rights in and to the Research Affiliates, LLC Fundamental Index™ concept used in the calculation of the RAFI™ Bonds US Investment Grade Index and the RAFI™ Bonds US High Yield Index vest in Research Affiliates, LLC. The RAFI™ Bonds US Investment Grade Index and the RAFI™ Bonds US High Yield Index are not sponsored, endorsed, sold or promoted by ALM Research Solutions, LLC., and ALM Research Solutions, LLC. makes no representation regarding the advisability of investing in such product(s). Neither ALM Research Solutions, LLC. nor Research Affiliates, LLC make any warranties, express or implied, to any of their customers nor anyone else regarding the accuracy or completeness of any data related to the RAFI™ Bonds US Investment Grade Index or the RAFI™ Bonds US High Yield Index. All information is provided for information purposes only. Neither ALM Research Solutions, LLC. nor Research Affiliates, LLC accept any liability for any errors or any loss arising from the use of information in this publication.

The trademarks Fundamental Index™, RAFI™, Research Affiliates Equity™, RAE™, and the Research Affiliates™ trademark and corporate name and all related logos are the exclusive intellectual property of Research Affiliates, LLC and in some cases are registered trademarks in the U.S. and other countries.

Various features of the Fundamental Index™ methodology, including an accounting data-based non-capitalization data processing system and method for creating and weighting an index of securities, are protected by various patents, and patent-pending intellectual property of Research Affiliates, LLC. (See all applicable US Patents, Patent Publications, Patent Pending intellectual property and protected trademarks located at https://www.researchaffiliates.com/en\_us/about-us/legal.html, which are fully incorporated herein.) Any use of these trademarks, logos, patented or patent pending methodologies without

the prior written permission of Research Affiliates, LLC, is expressly prohibited. Research Affiliates, LLC, reserves the right to take any and all necessary action to preserve all of its rights, title, and interest in and to these marks, patents or pending patents.

Neither Research Affiliates, LLC nor its related entities provide investment advice outside of Australia, the United States, Canada and Ireland or offer or sell any securities, commodities or derivative instruments or products. Any such business may only be conducted through registered or licensed entities and individuals permitted to do so within the respective jurisdiction and only in conjunction with the legally required disclosure documents and subject to the all legally required regulatory filings.

Research Affiliates, LLC is an investment adviser registered under the Investment Advisers Act of 1940 (the "Advisers Act") with the U.S. Securities and Exchange Commission (SEC). Our registration as an Investment Adviser does not imply a certain level of skill or training. Additionally, Research Affiliates, LLC may engage in sales and marketing activities with your firm. This includes making available information, education, and guidance materials, herein and otherwise, regarding certain investment advisory services and/or indices that are constructed, published, and licenses.

It is not our intent to provide investment advice and accordingly, we will not receive any fees or other compensation directly from you for the provision of investment advice (as opposed to other services) in connection with any Transaction, unless contracted for or permissioned to do so. Without an express written objection from you, we will deem that these acknowledgments and representations apply.

Notice to wholesale clients in Australia:

Research Affiliates, LLC is exempt from the requirement to hold an Australian financial services license by operation of ASIC Class Order 03/1100: US SEC regulated financial service providers.

© 2019 Research Affiliates, LLC. All rights reserved. Duplication or dissemination prohibited without prior written permission.



# ADVISOR 2019 SYMPOSIUM

Fashion Island Hotel Newport Beach, California **March 11-13** 

2019